
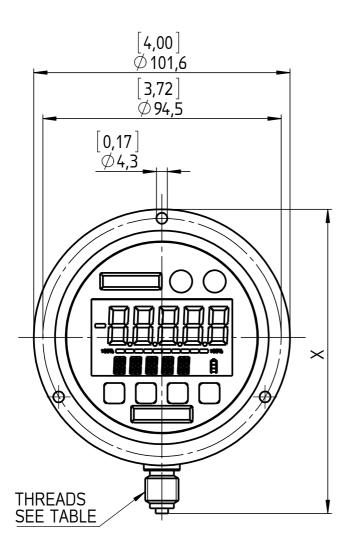
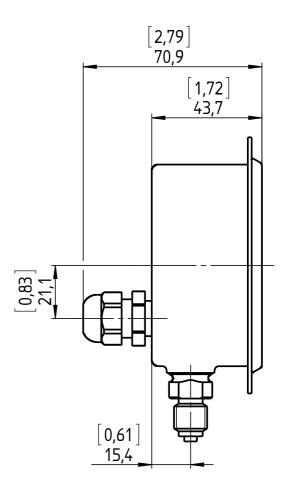
THREADS	CODE	Х	
1/4-18 NPT MALE	02	112,2 [4,42]	
G 1/4 B MALE	13	112,2 [4,42]	
1/4" BSPF MALE	KJ	117,9 [4,64]	
1/4" VCR FEMALE	SF	155,3 [6,11]	
1/4" VCR MALE	SM	141,6 [5,58]	







All specifications are subject to change without notice.

Rev.

Description

This drawing includes confidential information which is the property of ASHCROFT INC. This copy is loaned for a specific purpose, with the understanding that it will not be reproduced or used for any other purpose or disclosed to others, and it will be returned on demand.

		NASHCROFT®		
		Checked	02.02.15	Th. Wel
		Drawn	02.02.15	J. Krott
			Date	Name

Na.

Date

Dimensions in mm [inch]

General Dimension 2174, NG3", Lover, Front Flange (welded to case)

DWG NO

A 076 I 6-2174-30-L-FF