

## Syphon for pressure gauges DIN 16 282

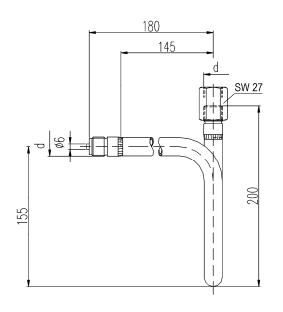
## syphons U-shaped for horizontal pressure tapping

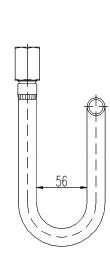
## Design A (similar to DIN 16 282) with male thread on process side

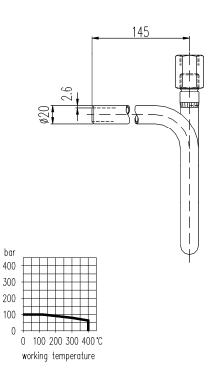
## Design B

working pressure

with weld end on process side







Connection thread d	Material	Part no.	
		Design A	Design B
G 1/2	Steel	15-SIP02-A-SC-51	15-SIP02-B-SC-51
	St. st.	15-SIP02-A-SS-51	15-SIP02-B-SS-51
½ NPT	Steel	04-SIP02-A-SC-50	04-SIP02-B-SC-50
	St. st.	04-SIP02-A-SS-50	04-SIP02-B-SS-50

Material		max. working pressure	max. working temperature in front of the water syphon
Abbreviation		bar	O°
10 St	St 35.8	100 80 63	120
20 St	316Ti (1.4571)		300 400

	Steel	Stainless steel
Components	DIN-Material Number	
Tube 20 x 2,6 mm	St 35.8	316Ti (1.4571)
Male connector	Ck 15	316Ti (1.4571)

- Surface: steel phosphatized

Range of application:

For liquids, gas or steam

- Other materials, pressure/temperature ratings and connections on request

