

ZX12 High Purity Pressure Transmitter with Increased Safety Approval for Hazardous Locations

FEATURES

- ATEX and IECEx increased safety hazardous approval
- Can be used without safety barriers
- 316L Stainless steel wetted parts
- 7 µin Ra Surface finish option
- %16 -18 UNF Male/Female, fixed, swivel and flow through process connections (compatible with 1/4 VCR® fitting)
- 100% Helium leak tested
- Class 100 cleanroom packaged and double bagged
- Available in Gauge and Compound ranges

TYPICAL USES

High purity gas delivery systems

PERFORMANCE SPECIFICATIONS

Gas sticks

Static Accuracy:

Temperature Effect:

Stability:

Process gas analyzers



7X12 Transmitter Increased Safety Gauge Pressure

CE UK SEX FECEX









temperature range **ENVIRONMENTAL SPECIFICATIONS**

Operating Temperature: -4 °F to 158 °F (-20 °C to 70 °C)

T4/T5: -4 °F to 158 °F (-20 °C to 70 °C) T6: -4 °F to 86 °F (-20 °C to 30 °C)

±0.02% of span/°C (Zero & Span) in operating

±0.25% of span @ 73.4 °F (23 °C) Accuracy includes the effects of linearity,

hysteresis and repeatability

<0.25% of span/Yr

Storage Temperature: -22 °F to 176 °F (-30 °C to 80 °C)

KEY BENEFITS

- Ultra-compact size ideal for high density mounting
- Ultraclean design & packaging
- 316L SS Wetted parts for protection against corrosion

FUNCTIONAL SPECIFICATIONS

Compound: Vacuum & 45 psi to Ranges: Vacuum & 3000 psi

Gauge: 0-45 psi to 0-3000 psi

Response Time: \leq 5 mSec (10% to 90%)

Leakage Test: $< 5 \times 10^{-11} \text{ atm cc/s}$

Proof Pressure: 150% of F.S.

ELECTRICAL SPECIFICATIONS

Output Signal: 4-20 mA (2 Wire) Supply Voltage 12-24 Vdc

Load Resistance: R max $(\Omega) = 50$ (V supply) - 500

(see line load chart)

Insulation Resistance: $> 100 M\Omega$ at 50 Vdc

EMC/EMI: EN61326-1: 2013, EN61326-2-3: 2013

PHYSICAL SPECIFICATIONS

Ingress Rating: IP65

Case Material: 304 Stainless steel, PBT

Pressure Connection: % -18UNF (compatible with 1/4 VCR®) swivel

Male or Female, or Male fixed or Male flow through

Surface Finish: 20 μin or 7 μin Ra (0.5 μm or 0.18 μm Ra)

Unit Weight: Appx 70g

WETTED MATERIALS

Pressure Sensor: 316L Stainless steel

APPROVALS



CML 22ATEX4294X

-20 °C ≤ ta ≤ 70/70/30 °C

IECEx CML 22.0033X

1 of 4



ZX12 High Purity Pressure Transmitter with Increased Safety Approval for Hazardous Locations

ORDERING CODE Example:	ZX12	3	MVS	42	E4	1	3000#	G	-X1N
Model									
ZX12	ZX12								
Accuracy									
3 - ±0.25% of span		3							
Pressure Connection									
MVF - % -18 UNF (compatible with 1/4 VCR®) Male Fixed									
MVS - %16 -18 UNF (compatible with 1/4 VCR®) Male Swivel			MVS						
FVS - % -18 UNF (compatible with ¼ VCR®) Female Swivel									
MVT - 18 UNF (compatible with 1/4 VCR®) Male Flow Through									
Output									
42 - 4 to 20 mA (2 Wire)				42					
Electrical Termination (Note: Unit must be purchased with Ashcroft supp	olied cable	asser	mbly)						
E4 - M12 Connector (4 Pin) w mating connector & 9 foot (3 meter) cable					E4				
Surface Finish / Cleaning Grade									
0 - GP Grade 20 μin (0.5μm) Ra & grease free cleaned							-		
1 - EP Grade 7 μin (0.18μm) Ra & cleaned with no particles 0.1μm or great	er					1			
Pressure Range									
V/45#									
V/75#									
V/150#									
V/250#									
V/300#									
V/500#									
V/750#									
V/1500#									
V/3000#									
45#									
75#									
150#									
250#									
300#									
500#									
750#									
1500#									
3000# (See range table for all standard ranges)							3000#		
Pressure Type									
G - Gauge and Compound								G	
Options (If indicating an option, must include an "X" (-X)									Х
1N - Material Test Report/ Traceability Certificate									1N



ZX12 High Purity Pressure Transmitter with Increased Safety Approval for Hazardous Locations

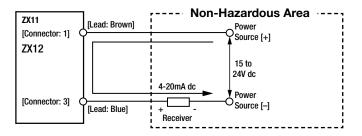
STANDARD RANGES							
psi	bar	mPa					
V/45#	N1/3BR	NP1/P3MP					
V/75#	N1/5BR	NP1/P5MP					
V/150#	N1/10BR	NP1/1MP					
V/250#							
V/300#	N1/20BR	NP1/2MP					
V/500#	N1/35BR	NP1/3P5MP					
V/750#	N1/50BR	NP1/5MP					
V/1500#	N1/100BR	NP1/10MP					
V/3000#	N1/200BR	NP1/20MP					
45#	3BR	РЗМР					
75#	5BR	P5MP					
150#	10BR	1MP					
250#	17BR	1P7MP					
300#	20BR	2MP					
500#	35BR	3P5MP					
750#	50BR	5MP					
1500#	100BR	10MP					
3000#	200BR	20MP					





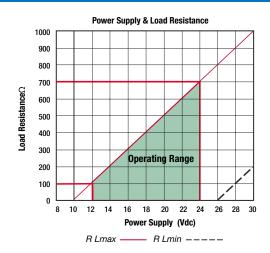
CONNECTOR & WIRING						
Terminal Number	2-Wire System	Cable Color				
1	Power source (+)	Brown				
2		White				
3	Power source (-)	Blue				
4		Black				

WIRING SCHEMATIC



- 1 Brown: Power source (+)
- 3 Blue: Power source (-)

POWER SUPPLY & LOAD RESISTANCE

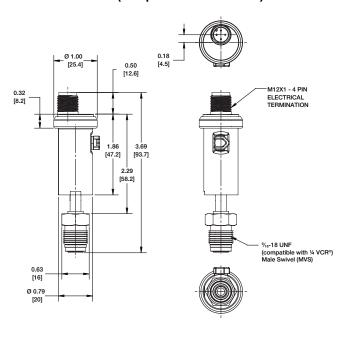




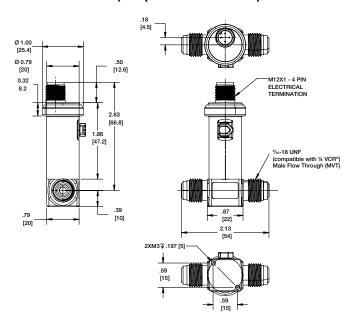
ZX12 High Purity Pressure Transmitter with Increased Safety Approval for Hazardous Locations

DIMENSIONS Inches [mm]

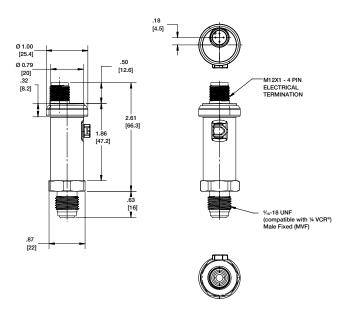
MVS - %16 -18 UNF (compatible with 1/4 VCR®) Male Swivel



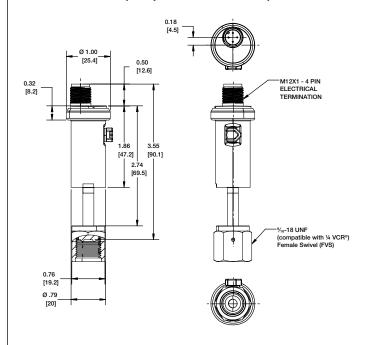
MVT - 18 UNF (compatible with 1/4 VCR®) Male Flow Through



MVF - 18 UNF (compatible with 1/4 VCR®) Male Fixed



FVS - %16 -18 UNF (compatible with 1/4 VCR®) Female Swivel



4 of 4